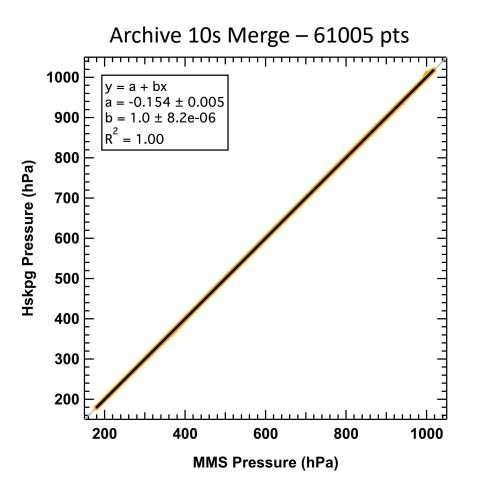
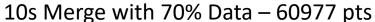
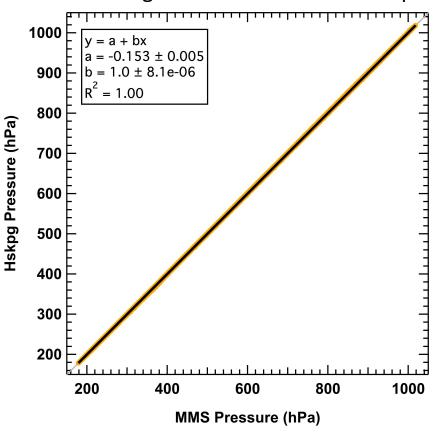
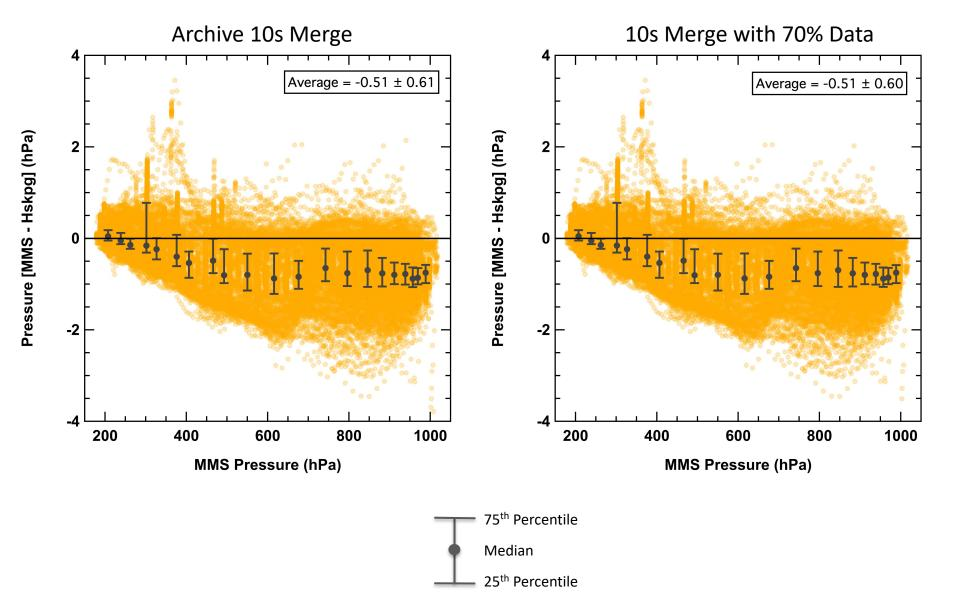
Pressure – Hskpg vs MMS







Difference dependence on pressure value



Data:

- 10s merge: SEAC4RS-mrg10-dc8_merge_20130806_R5_thru20130923.ict
- Hskping: seac4rs-dc8hskping_dc8_#######_r0.ict (####### = daily files from 20130806 20130923)
- MMS: SEAC4RS-MMS-1HZ_DC8_#######_R0.ict (####### = daily files from 20130806 20130923)

Correlation:

- 10s merge with 70% data are calculated using archive PI data files. Each merge interval must contain at least 70% of data for analysis.
- Fit lines are derived from orthogonal distance regressions.
- R² values are calculated independently, not from orthogonal distance regression.

Difference dependence on temperature value:

- Absolute difference calculated by MMS Hskpg.
- Median, 25th, and 75th percentiles based on 3000 data point bins after data is sorted by MMS values.